



New for 2019

- NEW: M-Lock for Swinging Glass Doors
- NEW: T-Lock for Sliding Glass Doors
- NEW: Hydra Pro Hydraulic Patch Plate

GFS GLASS DOOR PRODUCTS

Architecturally designed products for glass swing & sliding doors 100% made in Italy



About GFS & Bellevue

About GFS of Italy

The most authentic expression of hardware made in in Italy. Quality and design are the main strengths of GFS solutions, who offer a wide range of products capable of meeting every need.

GFS is concerned with the design and manufacturing of innovative solutions for glass panels. Their fixing systems as well as their patented accessories are all made in Italy and boast high functionality and aesthetic values anticipating market requirements.

GFS products manage to satisfy the ideas and projects of architects and designers. Additionally, they are reliable and suitable for glaziers, door and window manufacturers, installers, contractors, interior designers and technicians. Their incessant effort is that of always aiming at technological innovation, and do so by developing a unique and diversified production conceived in their own Research & Development department. Every single item is designed and manufactured to stand out in interior design and glass architectures.

Since 2001 GFS solutions have originated in Schio, Vicenza, Italy and, thanks to an expert and deeply-rooted commercial network, they are the means through which the GFS brand is exported throughout the world.

About Bellevue Architectural

For over 30 years, the name Bellevue Architectural (formerly Bellevue Imports) has always been synonymous with providing the latest in designer fittings from the European marketplace that create visual attraction and differentiation without compromising quality, design or affordability. Bellevue's products have been used all over Australia and New Zealand from small projects through to large (project pricing available). Bellevue's products are designed and manufactured by people from within the design industry, people who truly believe that design and quality is an integral part of creating something special and unique.

Today Bellevue is proud to present the new GFS range of glass products. 100% Made in Italy, they are used in a variety of applications. The GFS range of products are ideal for glass doors that need to swing or slide, GFS products provide a clean architectural look and feel.



Product Index

General Information

About GFS, In Situ Glass Products

Pg. 2 - 11

Hydra Pro | Self-Closing Glass Door Pivot - (no floor spring required)

BGH | Self closing Hydraulic Patch plate (suitable for glass doors up to 90 kg)

Pg. 12 - 13

M-Lock Range | Architectural Swinging Glass Door Locks

BGS | M-Lock STOP Self-Engaging Magnetic Lock for **Single Action** Swinging Glass doors

Pg. 14 - 15

- Passage Version Single Action door with door handles only
- Privacy Version Single Action Door with Door Handle and privacy Snib & eRelease
- Key Lock Version Single Action Door With Door Handle and Double European Keyed Cylinder

BGG | M-Lock GO Self-Engaging Magnetic Lock for **Double Action**

Swinging Glass doors

Pg. 16 - 17

- Passage Version Double Action door with door handles only
- Privacy Version Double Action Door with Door Handle and privacy Snib & eRelease
- Key Lock Version Double Action Door With Door Handle and Double European Keyed Cylinder

BGR | Self-Engaging Magnetic Receiver for use on Double glass doors

Pg. 16 - 17

Configuration options for BGS M-Lock Stop and BGG M-Lock Go

Pg. 22

T-Lock Pro Range | Self-Engaging Sliding Glass Door Locks

BGT | Self-Engaging Flush Magnetic Sliding Door Lock

Pg. 18 - 19

- Passage Version Glass Sliding Door latch with quick release
- Key Lock Version Glass Sliding Door with external European Keyed Cylinder
- Receiver Kit Glass Strike receiver kit for use in double glass sliding doors

Glass Door Accessories

• Finger Pull | Glass Sliding Door Finger Pull

Pg. 20 - 21

- Flush Pull | Glass Flush Pull Range
- Adjustable 3D Glass Standoff











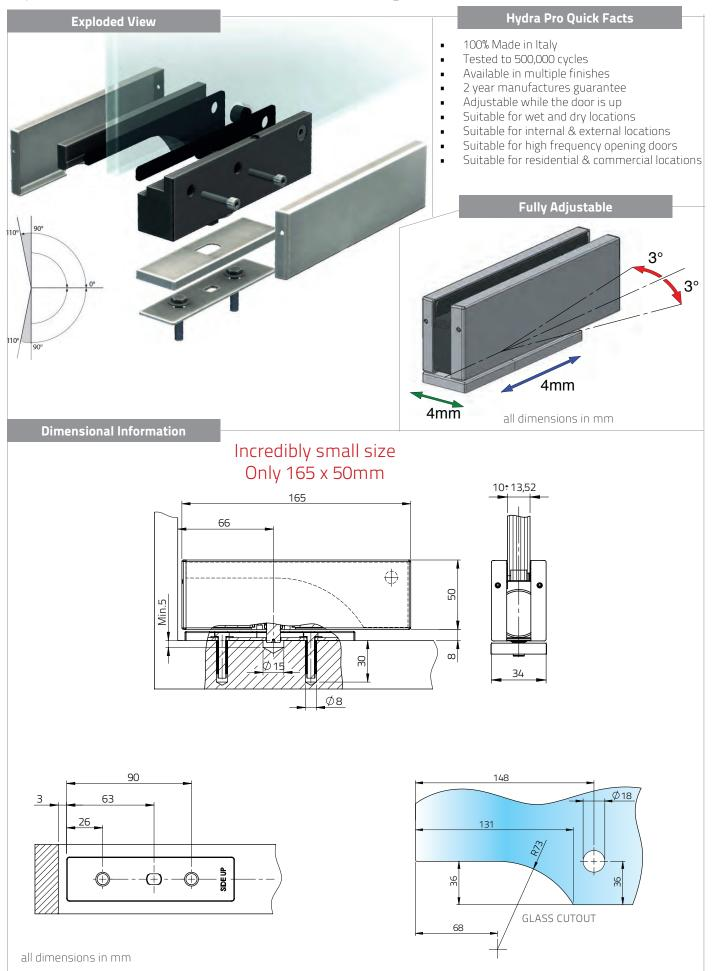








BGH | Hydra Pro Self-Closing Glass Patch Plate Hydraulic Pivot for Glass Doors: Max 100Kg



BGH | Hydra Pro Self-Closing Glass Patch Plate Hydraulic Pivot for Glass Doors: Max 100Kg

The smallest fully adjustable Hydraulic Patch plate on the market



The BGH Hydra Pro by GFS of Italy is an adjustable, self-closing, hydraulic patch plate for glass pivot doors. 100% made in Italy

Hydra Pro has been specifically designed to allow a single, or double action pivot glass door to open and self-close; without the need of a floor spring.

The BGH Hydra Pro hydraulic mechanism is completely enclosed within the patch plate; making the Hydra Pro sleek, clean and more importantly; easy to install, as it does not need to be rebated into the floor as a traditional floor spring would.

Made 100% in Italy by GFS, the Hydra Pro is totally reliable, and tested to 500,000 cycles; and ideal for glass doors that weigh up to 100kg.

The BGH Hydra Pro comes with multiple speed adjustments; including backcheck and latching speed adjustment for smooth and precise door closure.

Suitable for commercial and residential environments; wet or dry areas, the Hydra Pro also comes with a hold open at ± 90°.

Stocked locally in Melbourne and available with, or without the top pivot, the BGH Hydra Pro comes as a complete kit in multiple finishes.

Cost effective and highly functional, it is a real and effective alternative to traditional and unsightly floor springs.

Guaranteed for 500,000 cycles, easy to install; with no speical glass cutting required the BGH GFS Hydra Pro is hard to overlook.

No Need for Large Unsightly Expensive Floor Springs.

Incredibly small size Only 165 x 50mm

BGH Hydra Pro Key Data				
Glass Thickness	8-13.52mm Thick			
Max Door Weight	100 Kg			
Max Door Width	900mm			
Hold Open	+90° -90°			
Back Check	Yes			
Adjustable Floor Plate	+/- 4mm			
Angular Adjustable Floor Plate	+/- 3 degree			
Speed Adjustable	Yes			
Tested	500,000 Cycles			
Usage	Indoor EN2 Strength			



Hydra Pro Order Codes				
BGH7810BSS	Hydraulic Bottom Patch Plate Kit only - Satin Stainless			
BGH7812BPS	Hydraulic Bottom Patch Plate Kit only - Polished Stainless			
BGH7620BBL	Hydraulic Bottom Patch Plate Kit only - Black			
BGH7810KSS	Hydraulic Bottom & Top Kit - Satin Stainless			
BGH7812KPS	Hydraulic Bottom & Top Kit - Polished Stainless			
BGH7620KBL	Hydraulic Bottom & Top Kit - Black			
Kit includes:				

Top - patch plate, Top pivot, glass template diagram


Bottom - patch plate, floor plate, bottom pivot, glass template diagram

BGS | M-Lock Stop Technical Data Magnetic Lock kit for Single Action Glass Doors



EXTREMELY SMALL DIMENSION.

M-Lock has an extremely small overall dimensional footprint (lock and keeper) thanks to the fact it uses a magnetic lock in its construction. Magnetic locks don't need the large amount of space that traditional mechanical locks require to operate.



TRADITIONAL AND MAGNETIC LOCK IN COMPARISON.

There is a noticeable difference in size and design.

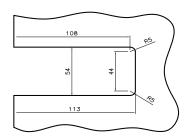


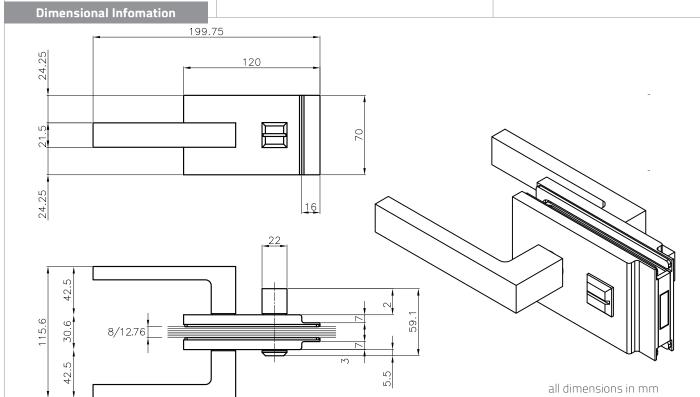


M-Lock Stop Quick Facts

- 100% Made in Italy
- Tested to 500,000 cycles
- Available in multiple finishes
- Adjustable while the door is up
- Glass Thickness: 8 to 12.76mm
- 2 year manufacturer's guaranteeSuitable for wet and dry locations
- Designed for single action swing doors
- Suitable for internal & external locations
- Suitable for high frequency opening doors
- Suitable for residential & commercial locations

M-Lock Stop Glass Cut-out





BGS | M-Lock Stop Functional Data Magnetic Lock kit for Single Action Glass Doors

Architecturally Stylish Glass Door Passage, Privacy and Lock Sets



The M-Lock stop glass lock/latch from GFS of Italy is revolutionary in design and only 31mm thick. Incorporating a magnetic lock/ latch at its core, the M-Lock is sleek, stylish and quiet vs. traditional glass locks.

100% made in Italy; designed for single action glass doors, the M-Lock stop is an ideal Passage, Privacy or Lock Set for glass doors.

The M-Lock Stop.

Specifically for Single Action Doors that swing in one direction only. Its adjustable striker captures the magnetic latch quickly, quietly & securely, latching the door each time.

The BGS M-Lock Stop has been tested to 500,000 cycles. The M-Lock stop is ideal for all Glass Doors from 8 to 12.76mm thick. Supplied with a 2 year manufacturer's guarantee.

Quick and easy installation due to standard glass cutting specifications. CNC'ed to exacting standards in Italy by GFS, the M-Lock Stop is available in multiple finishes and is available as a complete kit (with lever set) or body only.

To operate, simply pull the lever down and open the door, to close, push the door the to the closed position and the magnetic striker takes over. It is self-engaging.

Based on your operational requirements there are 3 versions of the BGS M-Lock Stop:

- **1. Passage** This unit comes with the body and striker, with or without a lever set. Ideal for standard glass passage doors.
- 2. Privacy This unit comes with the body, a privacy snib & emergency release and striker, with or without a lever set. Ideal for bathroom type glass doors.
- 3. Key Lock Set This unit comes with the body, double European keyed cylinder and striker, with or without a lever set. Ideal for any glass door that needs to be securely locked.

Stylish, Achitecturally
Designed Magentic Lock
/ Latch for Single Action
Swinging Glass Doors.



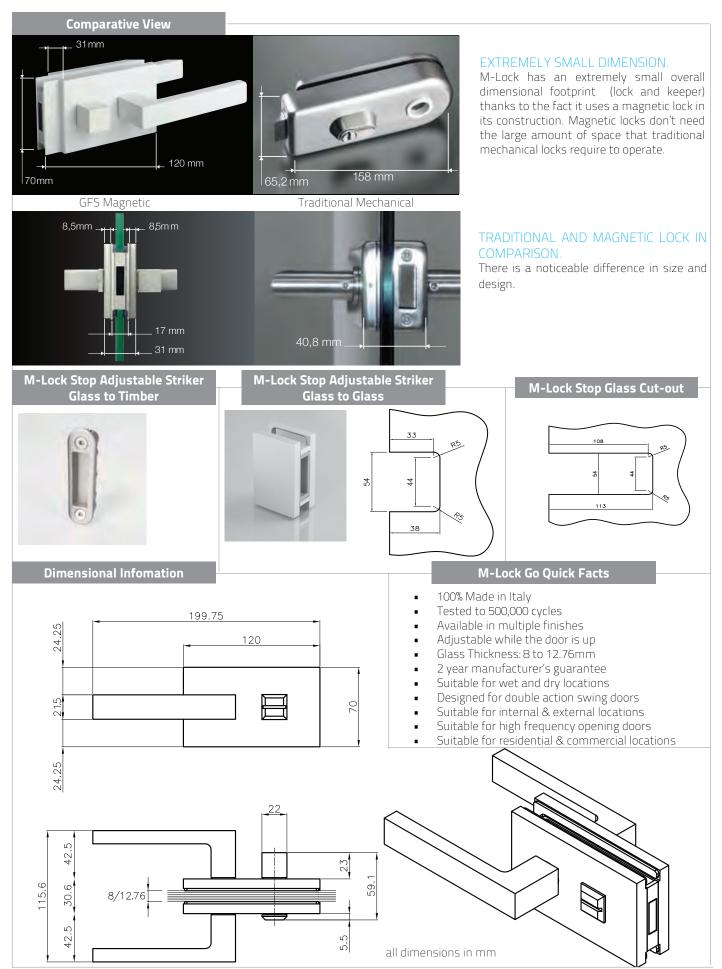
BGS M-Lock Stop Order Codes Used on Single Action Glass Doors Only					
Passage :	Set With handles	Privacy Set With handles		acy Set With handles Lock Set With handles	
BGS302SN	Satin Nickel	BGS102SN	Satin Nickel	BGS202SN	Satin Nickel
BGS302CR	Polished Chrome	BGS102CR	Polished Chrome	BGS202CR	Polished Chrome
BGS302BL	Matt Black	BGS102BL	Matt Black	BGS202BL	Matt Black

Options:

To order kits without a lever set; add "X" at end of code i.e. BGS202SSX - (Lock Set: Stainless Steel Look, no lever set)

See Page 22 for configuration options.

BGG | M-Lock Go Technical Data Magnetic Lock kit for Double Action Glass Doors



BGG | M-Lock Go Functional Data Magnetic Lock kit for Double Action Glass Doors

Architecturally Stylish Glass Door Passage, Privacy and Lock Sets



The M-Lock Go glass lock/latch from GFS of Italy is revolutionary in design and only 31mm thick. Incorporating a magnetic lock/latch at its core, the M-Lock is sleek, stylish and quiet vs. traditional glass locks.

100% made in Italy; designed for double action glass doors, the M-Lock Go is an ideal Passage, Privacy or Lock Set for glass doors.

The M-Lock Go.

Specifically for **Double Action Doors** that swing in **two** directions. Its adjustable striker captures the magnetic latch, quickly, quietly & securely, latching the door each time

The BGG M-Lock Go has been tested to 500,000 cycles. The M-Lock Go is ideal for all Glass Doors from 8 to 12.76mm thick. Supplied with a 2 year manufacturer's guarantee.

Quick and easy installation due to standard glass cutting specifications. CNC'ed to exacting standards in Italy by GFS, the M-Lock Go is available in multiple finishes and is available as a complete kit (with lever set) or body only.

To operate, simply pull the lever down and open the door, to close, push the door the to the closed position and the magnetic strike takes over. It is self-engaging.

Based on your operational requirements there are 3 versions of the BGG M-Lock Go.

- **1. Passage** This unit comes with the body and striker, with or without a lever set. Ideal for standard glass passage doors.
- 2. Privacy This unit comes with the body, a privacy snib & emergency release and striker, with or without a lever set. Ideal for bathroom type glass doors.
- 3. Key Lock Set This unit comes with the body, key cylinder on both sides and striker, with or without a lever set. Ideal for any glass door that needs to be securely locked.

Stylish, Achitecturally
Designed Magentic Lock
/ Latch for Double Action
Swinging Glass Doors.



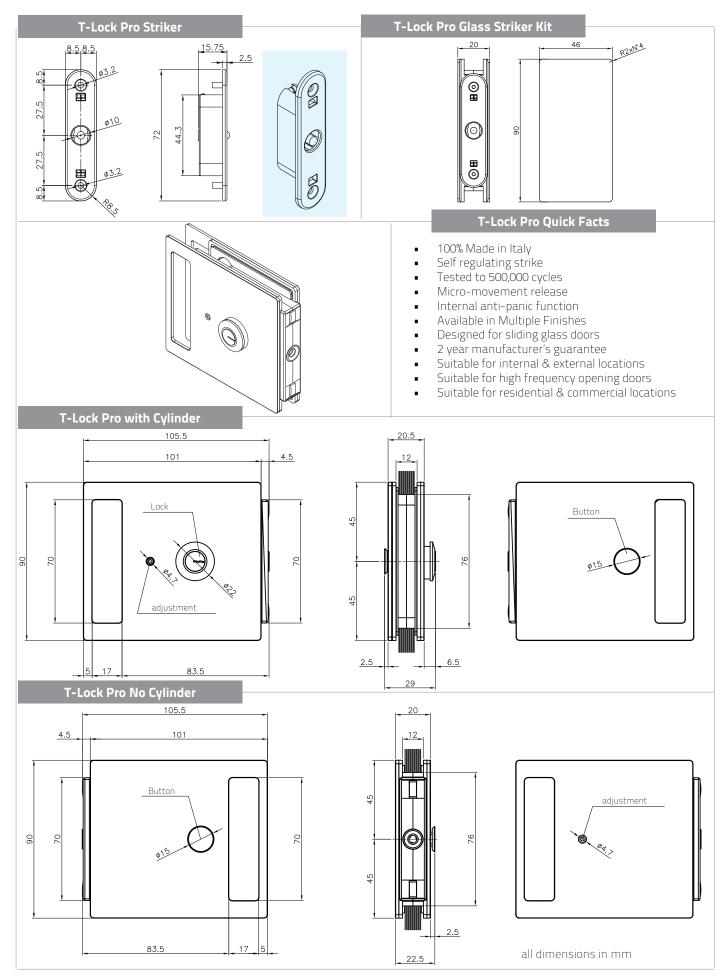
BGG M-Lock Go Order Codes - Used on Double Action Glass Doors Only					
Passage	Passage Set With handles Privacy Set With handles Lock Set With handles		Privacy Set With handles		et With handles
BGG602SN	Satin Nickel	BGG402SN	Satin Nickel	BGG502SN	Satin Nickel
BGG602CR	Polished Chrome	BGG402CR	Polished Chrome	BGG502CR	Polished Chrome
BGG602BL	Matt Black	BGG402BL	Matt Black	BGG502BL	Matt Black

Options

Glass Adjustable Striker kit - BGR(SS, PS, BL) Includes patch plate for second glass leaf and adjustable striker To order kits without a lever set; add "X" at end of code i.e. BGG502SSX - (Lock Set: Stainless Steel Look, no lever set)

See Page 22 for configuration options.

BGT | T-Lock Pro Technical Data Self-Regulating Glass Sliding Door Lock



BGT | T-Lock Pro Functional Data Self-Regulating Glass Sliding Door Lock

Architecturally Stylish Sliding Glass Door Lock







External View (With cylinder)

Internal View

Quick Release Anti-Panic Opening System

Based on its design, the T-Lock Pro has a

cut out in its steel face in the shape of a

flush pull. By using the flush pull you are

able to open and close the door. What's

unique about the flush pulls are their ability

Based on your operational requirements there are 2 versions of the T-Lock Pro:

Lockable from Both Sides

is built into the system.

The T-Lock Pro sliding glass door lock from GFS of Italy is revolutionary in design & only 20mm thick. Incorporating a self-guiding magnetic lock at its core, it is sleek, stylish and quiet vs. other glass door locks.

to move independently of the glass.

Once the door is closed, it's locked... with a micro movement of the flush pull on either

1. Privacy - Slide the door closed and press the inside button; the door locks from the outside. Using the micro movement function on the inside; the door unlocks

and opens. An external emergency release

Made out of 304 Stainless Steel and 100% made in Italy; they have been designed so the glass door can fully recess into a pocket to provide maximum opening space.

Once the door is closed, it's locked... with a micro movement of the flush pull on either side the door automatically unlocks.

2. Key Lock Set - Sliding the door closed, then using the key on the outside locks the door from the outside. From the inside, just push the button for door release or use the key on the outside to unlock.

Self-Regulating Locking System

If the glass door moves or wobbles whilst engaging into the closed position, the magnetic self-engaging lock caters for the misalignment. There is no need for multiple closing attempts.

Glass on Timber or Glass on Glass

The T-Lock Pro can be used for glass sliding doors closing onto timber jambs or by using the Glass Striker Kit, glass sliding door onto glass.

Stylish, Achitecturally
Designed Magentic Lock/
Latch for Sliding Glass Doors.



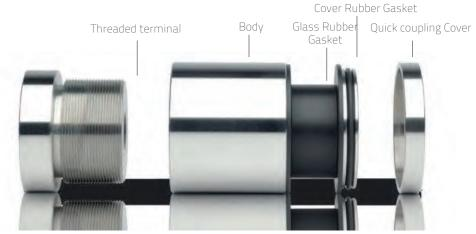
Passage Set Glass to Timber Lock Set Glass to Timber		t Glass to Timber	Glass Striker Kit Glass to Glass		
BGT3810SS	Satin Stainless Steel	BGT1810SS	Satin Stainless Steel	BGT0810SS	Satin Stainless Steel
BGT3812PS	Polished Stainless Steel	BGT1812PS	Polished Stainless Steel	BGT0812PS	Polished Stainless Steel

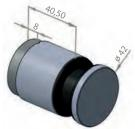




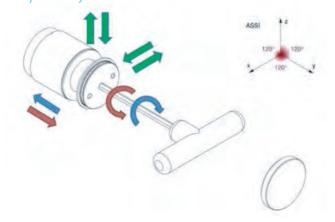
Suitable for Glass 16.76 to 21.52mm Thick

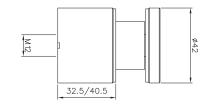






Fully 3D Adjustable



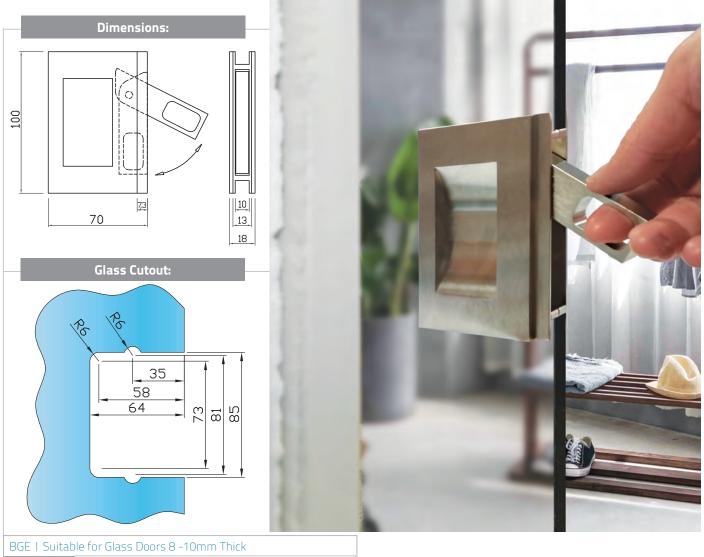


BGH | Suitable for Glass Doors 16.76-21.52mm Thick

BGH40160SS	"Giotto" stand off - outside diameter 50 mm, adjustable length from 40 to 50 mm, eccentric locking collar diameter 21x16mm, flat stud AISI 316 Satin Stainless Steel
BGH40160PS	"Giotto" stand off - outside diameter 50 mm, adjustable length from 40 to 50 mm, eccentric locking collar diameter 21x16mm, flat stud AISI 316 Polished Stainless Steel

BGE | Frameless Glass Sliding Door Pull Glass Flush Pull with Intergrated Finger Pull

Architecturally Designed For Frameless Glass Pocket Doors 8 -10mm Thick







Configuration Options for M-lock Go and M-Lock Stop





Notes:	



Bellevue Architectural 954 Glenhuntly Road Caulfield South Victoria Australia 3162

Ph: 03 9571 5666 www.bellevuearch.com.au info@bellevuearch.com.au

