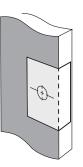
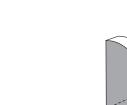
Cavity Sliding Flush Pull Passage Kit

Drill 54mm hole through door.



Scribe required drilling centres using template below.

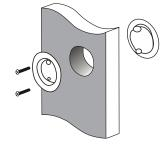


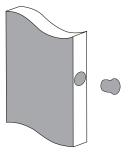


Secure inside plate to outside plate using screws supplied.

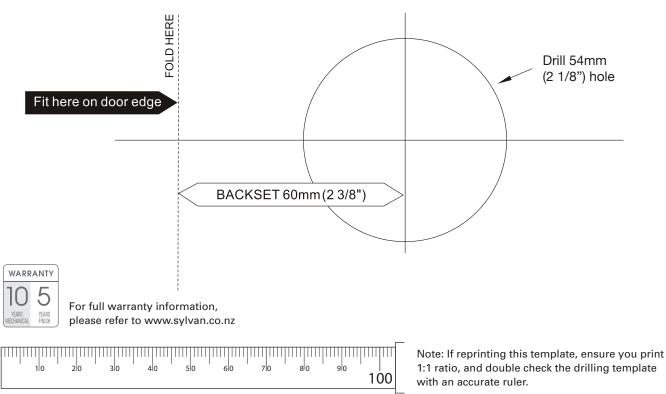


Fit door edge finger pull. Locate a position approximately 150mm above Flush Pull and drill 25mm hole with spade bit. Press in finger pull. (For stronger fit, use builders glue).





Installation template for Sliding Cavity Door



Drilling Template