



ARCHITECTURAL DOOR HARDWARE

2019/2020

ABOUT GD RUTTER

G D Rutter Ltd was founded in 1930 by George Daniel Rutter, as an importing agent specialising in builder's hardware. Three generations and 90 years later G D Rutter Ltd has grown to be one of New Zealand's leading suppliers of door and cabinet hardware to the hardware trade under the Sylvan brand name.

Throughout the 90 years of business there has always been a strong family influence with the emphasis on customer satisfaction and product quality. Now G D Rutter Ltd is managed by the 3 grandsons of George Daniel, who have grown up with hardware products and being involved in the business from a very young age. This early involvement in hardware products has ensured that the leadership of G D Rutter Ltd has strong product and technical knowledge together with superior customer service, these qualities set our company apart from many other hardware suppliers in New Zealand.

Designing and sourcing products that suit your environment is a key aspect of the Sylvan brand. Our design and engineering team puts a great deal of effort into ensuring the products we supply meet New Zealands building standards and their intended purpose.

Our range of hardware products are available from all leading hardware stores, throughout New Zealand. Don't hesitate to contact us if you have any queries regarding any product within the Sylvan range.









CONTENTS

4-5	Entrance Pull Handles
6-9	Entrance Kits
9	Grip Sets
10-15	Lever Handle Furniture
16	Escutcheons
18	Privacy Turns
20-22	Lever Handle Sets
24	Deadbolts
25-26	Knobsets
27	Door Knobs
28-29	Mortice Locks
30	Latches, Bolts
31	Striker Plates, Spindles, Installation Tools, French Door Kit
32	Cylinders
33-35	Door Stops
37	Cavity sliders
36	Flush Pulls
38	Adapter Plates, Flush Bolt, Night Latch
39	Door Guard, Magnetic Catch, Signs
40	Banister Brackets
41	Lever Furniture Aluminium Doors
42	ISEO Panic Exit Devices
43	ISEO Smart Cylinders
44	ISEO 3 Point Locking
45	ISEO Mortice Locks
46	ISEO Striker Plates
47	ISEO Midrail Locks, ISEO Gate Lock
48	ISEO Cylinders
49	ISEO Door Closers
50-51	Index & Notes

CARING FOR THE FINISH OF YOUR PRODUCT:

- The plated finishes of polished brass, gold, black, black nickel plate, are all classified as soft finishes.
- It is essential that no cleaning products are sprayed onto items that have a black finish as cleaning products will damage the finish.
- Polished Brass and Stainless steel Sylvan products do require a little bit of TLC from the homeowner, to ensure the finish remains in it's purchased condition. Sea salt, dust, oil from hands and environmental conditions can cause specs or discolouration to the surface. It is essential that these surfaces are cleaned regularly (every 3 months) with a soft cloth and mild soapy water. Or for Stainless steel products use a stainless steel cleaner and lanolin to protect its surface
- Sometimes over time installed items will work themselves loose, it is essential that when you see any back plate or screw becoming loose that you tighten them up. To tighten always turn in a clockwise motion. If your hardware is not kept secure it can put pressure on the set and cause internal damage, this is especially important for door knobs and handles.

www.sylvan.co.nz




(1) sylvan

STAINLESS STEEL PULL HANDLES

Sylvan pull handles

EXPRESSION DOOR PULLS

Sylvan pull handles



XP6

- Available in Jarrah or Kwila
- · Overall length: 600mm, 1200mm
- Screw centres: 420mm, 720mm, 1020mm (3 pillars)
- 316 Marine **Grade Stainless** Steel posts and fittings suitable for outside use
- · Pillar Finishes: SS,









DP7

- Offset rectangular tube pull
- Profile:



DP1 • Diameter: 32mm · Overall length: Screw centres: • Finish: 304 Grade BSS fittings, including DP4 • Rectangular tube pull Profile:



High quality

Stainless Steel

grub-screws.

DP2

- Diameter: 32mm
- Overall length:
- Screw centres:
- Finish: 304 Grade BSS

High quality Stainless Steel fittings, including grub-screws.



DP3

- Diameter: 25mm
- Overall length: 430mm
- Screw centres:
- Finish: 304 Grade BSS

High quality Stainless Steel fittings, including grub-screws.



DP5

 Rectangular tube bar pull

WARRANTY

Profile:



DP6.600 DP6.900

- Oval tube bar pull
- Overall length: 600mm, 900mm
- 420mm, 720mm
- 316 Grade BSS

High quality Stainless Steel fittings, including grub-screws.





DOOR KNOCKER

Heavy Die-Cast

DK1



ENTRANCE KITS

Kit Includes, Mortice Lock, Euro Cylinder, 68mm Double Turn, Escutcheon





FDKIT1

Kit Includes:

- Door Pull DP1
- Round Escutcheon I-ESC4E
- Round Double Turn I-TTD4
- Euro Mortice Sashlock 60mm backset S785/60
- Euro Cylinder & Turn 68mm overall



FDKIT2

Kit Includes:

- Door Pull DP2
- Round Escutcheon I-ESC4E
- Round Double Turn I-TTD4
- Euro Mortice Sashlock 60mm
- backset S785/60 Euro Cylinder &
- Turn 68mm overall



FDKIT3

Kit Includes:

- Door Pull DP3
- Round Escutcheon I-ESC4E
- Round Double Turn I-TTD4
- Euro Mortice Sashlock 60mm backset S785/60
- Euro Cylinder & Turn 68mm overall



FDKIT6

Kit Includes:

I-ESC4E

I-TTD4 • Euro Mortice Sashlock 60mm

• Door Pull DP600

• Round Escutcheon

Round double turn

backset S785/60

Turn 68mm overall

• Euro Cylinder &



FDKIT4

Kit Includes:

- Door Pull DP4
- Square Escutcheon I-ESC5E
- Square Double Turn I-TTD5
- Euro Mortice Sashlock 60mm backset S785/60
- Euro Cylinder & Turn 68mm overall
- Black finish available via special order



Kit Includes: • Door Pull DP5

FDKIT5

- Square Escutcheon I-ESC5E
- Square Double Turn I-TTD5
- Euro Mortice Sashlock 60mm backset S785/60
- Euro Cylinder & Turn 68mm overall











MECHANICAL DIGITAL LOCK S201-S

- Mechanical digital entrance lock suitable for residential use.
- Easy code programmable lock
- Supplied with a 60mm backset
- Door thickness 35-55mm
- Not suitable for use in high salt and sulphur environments.
- Finish: Satin Chrome Plate







Sylvan

ENTRANCE COMPONENTS





ENTRANCE COMPONENTS

ENTRANCE KITS

Sylvan entrance kits are suitable for use with Sylvan Door Pull collection.













The kit includes the following items:

- Euro escutcheon square or round
- 5 pin euro cylinder and turn (6 pin available on request)
- Overall length: cylinder 68mm for 5 pin
- Euro profile mortice lock S785: 60mm backset, 85mm key and turn separation, 21.5mm single throw deadbolt, reversible latch bolt, kev retraction of latch
- Double thumb turn with 27mm knob
- Maximum door thickness: 45mm
- Plates: 56.5 x 56.5mm square option. 56.5mm diameter round option
- Finish: SNP. Black via Special Order

Outside



Refer page 2, 3 for pull handle options. See page 17 for details on double turns.

CENTRO ENTRANCE KITS

All Centro lever handle shapes are available in kit form.



The kit includes the following items:

- Centro selected lever handle on a long backplate
- 5 pin euro cylinder and turn (6 pin available on request)
- Overall length: cylinder 68mm for 5 pin
- Euro profile mortice lock S785: 60mm backset, 85mm key separation, 21.5mm single throw deadbolt, reversible latch bolt, key retraction of

Refer page 10-14 for Centro lever handle options.

All Centro lever shapes are available in kit form.

Asti: HSI-90EK Monza: HSI-91EK Savona: HSI-92EK Como: HSI-93EK HSI-94EK Andora: Murano: HSI-95EK

ENTRANCE SETS





- Material: Zinc • 270mm overall for
- handle • 170mm b/c





EH710

- Material: Brass
- 284mm overall for handle
- 208mm b/c
- Finish: SCP



EH711

- Material: Zinc
- Finish: SCP, Black







- Door thickness: 34-57mm Backset: Adjustable 60 or 70mm
- EH710 & EH711 require 54mm holes through door required for
- EH805 requires a 51mm hole through door.

CENTRO ENTRANCE KITS

• Security: Heavy duty double cylinder deadbolt with reinforced

All Centro lever handle shapes are available in kit form.



The kit includes the following items:

- Centro selected lever handle on a small backplate
- Euro escutcheon (round or square)
- 5 pin euro cylinder and turn (6 pin available on request)
- Overall length: 68mm for 5 pin
- Euro profile mortice lock S785: 60mm backset, 85mm key and turn separation, 21.5mm single throw deadbolt, reversible latch bolt, key retraction of latch
- Maximum door thickness: 45mm
- Plates: 56.5 x 56.5mm square option, 56.5mm diameter round option
- Finish: SNP

Refer page 10-14 for Centro lever handle options.

All Centro lever shapes are available in kit form.

Asti: HSI-90RK Monza: HSI-91RK Savona: HSI-92RK Como: HSI-93RK HSI-94RK Andora: Murano: HSI-95RK







Inside

(1) sylvan (1) sylvan **CENTRO SERIES CENTRO SERIES**

SAVONA













COMO













ANDORA















ANDORA

- Passage & Privacy lever furniture
- Concealed screw fixing
- Rose diameter: 56mm
- Privacy function is available by integrated privacy on the rose of the handle or Privacy function by separate turn and emergency release. Refer page 16 for turn options.
- 60mm latch backset is included with all Passage & Privacy sets
- All curved lever dummy trim handles are handed refer page 50 for handing diagram
- Dummy trim can be installed back to back for use on French doors
- Back plate shape can be changed (special order)
- Finish: SNP all handle shapes, Graphite - Savona, Asti only





Lever keyhole

- Lever keyhole stamped
- Use with Sylvan S717, S795 Lever key mortice locks, either 2" or 3" lock body
- 57mm spacing between spindle and lever keyhole
- Finish: SNP

Euro keyhole

- Euro profile keyhole stamp
- Use with Sylvan S735 euro key mortice lock, either 2" or 3" lock body
- Use with Sylvan S725 euro double cylinder or S725 euro cylinder and turn
- 48mm spacing between spindle and euro keyhole
- Finish: SNP

Euro keyhole 85mm

- Euro profile keyhole stamp
- Use with Sylvan S785, S726 euro mortice lock
- Use with Sylvan S725 euro double cylinder or S725 euro cylinder and turn
- 85mm spacing between spindle and euro keyhole
- Finish: SNP

Unpunched

- Unpunched backplate suitable for use in passage situation
- Use with Sylvan MLS latch 60 or 70mm
- Finish: SNP

• All handles overall backplate measurements: 45mm (w) x 240mm (h)

ASTI













MONZA













MURANO

Refer to back cover for handling diagram.





Privacy option









- Passage & Privacy lever furniture
- Concealed screw fixing
- Rose diameter: 56mm
- Privacy function is available by integrated privacy on the rose of the handle or Privacy function by separate turn and emergency release.
 Refer page 16 for turn options.
- 60mm latch backset is included with all Passage & Privacy sets
- All curved lever dummy trim handles are handed refer page 50 for handing diagram
- Dummy trim can be installed back to back for use on French doors
- Back plate shape can be changed (special order)
- Finish: SNP all handle shapes, Graphite - Savona, Asti only





Lever keyhole

- Lever keyhole stamped
- Use with Sylvan S717, S795 Lever key mortice locks, either 2" or 3" lock body
- 57mm spacing between spindle and lever keyhole
- Finish: SNP

Euro keyhole

- Euro profile keyhole stamp
- Use with Sylvan S735 euro key mortice lock, either 2" or 3" lock body
- Use with Sylvan S725 euro double cylinder or S725 euro cylinder and turn
- 48mm spacing between spindle and euro keyhole
- Finish: SNP

Euro keyhole 85mm

- Euro profile keyhole stamp
- Use with Sylvan S785, S726 euro mortice lock
- Use with Sylvan S725 euro double cylinder or S725 euro cylinder and turn
- 85mm spacing between spindle and euro keyhole
- Finish: SNP

Unpunched

- Unpunched backplate suitable for use in passage situation
- Use with Sylvan MLS latch 60 or 70mm
- Finish: SNP

 All handles overall backplate measurements: 38mm (w) x 239mm (h)

12 | sylvan.co.nz | 13



TRENTO



- Passage & Privacy lever furniture
- Concealed screw fixing
- Rose diameter: 56mm
- Privacy function is available by integrated privacy on the rose of the handle or Privacy function by separate turn and emergency release. Refer page 16 for turn options.
- 60mm latch backset is included with all Passage & Privacy sets
- All curved lever dummy trim handles are handed - refer page 50 for handing diagram
- Dummy trim can be installed back to back for use on French doors
- Finish: SCP













Lever keyhole

- Lever keyhole stamped
- Use with Sylvan S717, S795 Lever key mortice locks, either 2" or 3" lock body
- 57mm spacing between spindle and lever keyhole
- Finish: SCP

Euro keyhole

- Euro profile keyhole stamp
- Use with Sylvan S735 euro key mortice lock, either 2" or 3" lock body
- Use with Sylvan S725 euro double cylinder or S725 euro cylinder and turn
- 48mm spacing between spindle and euro keyhole
- Finish: SCP

Euro keyhole 85mm

- Euro profile keyhole stamp
- Use with Sylvan S785, S726 euro mortice lock
- Use with Sylvan S725 euro double cylinder or \$725 euro cylinder and turn
- 85mm spacing between spindle and euro keyhole
- Finish: SCP

Unpunched

- Unpunched backplate suitable for use in passage situation
- Use with Sylvan MLS latch - 60 or 70mm
- Finish: SCP



PORTO



Privacy option

- 304 Grade Stainless Steel lever
- Passage & Privacy lever furniture
- Concealed screw fixing
- Rose diameter: 56mm
- 60mm latch is included with all Passage & Privacy sets
- Dummy trim can be installed back to back for use on French doors
- Entrance Kits also available
- Finish: Stainless Steel





LAGOS



Privacy option

- 304 Grade Stainless Steel lever
- Passage & Privacy lever furniture
- Concealed screw fixing
- Rose diameter: 56mm
- 60mm latch is included with all Passage & Privacy sets
- Dummy trim can be installed back to back for use on French doors
- Entrance Kits also available
- Finish: Stainless Steel, Black

No handing required







ESCUTCHEONS

Sylvan escutcheons are suitable for use with Centro Lever Handles and Stainless Steel Lever Handles





Oval Euro Keyhole Escutcheon

- Diameter: 51mm
- Finish: SNP



Oval Cylinder Keyhole Escutcheon

- Diameter: 56.6mm
- Finish: SCP, SNP



Round Euro Keyhole Escutcheon

- Diameter: 51mm
- Use with Sylvan euro cylinder S725
- Finish: SNP



Euro Profile Keyhole Escutcheon

- Diameter: 56.6mm
- Use with Sylvan euro cylinder S725
- Finish: SCP, SNP, Black via special order



Euro Profile Keyhole Escutcheon

- Diameter: 55mm
- Use with Sylvan Stainless Steel lever handles, Lagos
- Finish: SS, Black via special order



Lever Keyhole Escutcheon

- Diameter: 56.6mm
- Finish: SCP, SNP



Oval Cylinder Keyhole Escutcheon

- Backplate: 56.6 x 56.6mm
- Finish: SNP



- Backplate: 56.6 x 56.6mm
- Use with Sylvan euro cylinder S725
- Finish: SNP, CP, Black via special order



Euro Profile Keyhole Escutcheon Lever Keyhole Escutcheon

- Backplate: 56.6 x 56.6mm
- Finish: SNP



Euro Profile Keyhole Escutcheon

- Diameter: 55mm x 55mm
- Use with Sylvan Stainless Steel lever handles,
- Finish: SS, Black via special order



Square Euro Keyhole Escutcheon

- Backplate: 51 x 51mm
- Use with Sylvan euro cylinder S725
- Finish: SNP

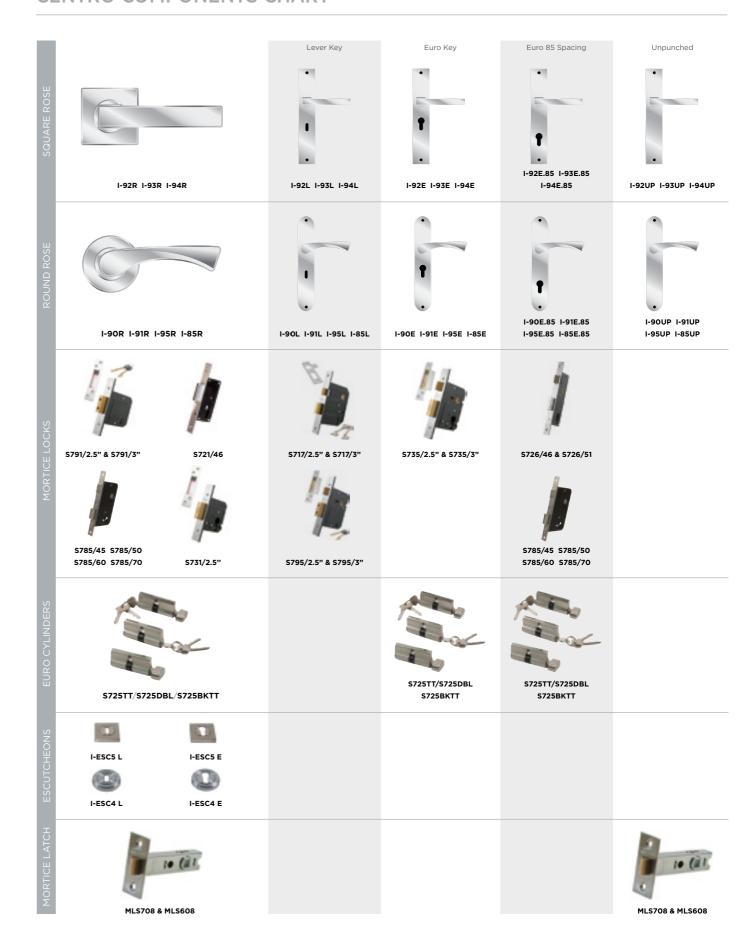


Square Oval Keyhole Escutcheon

- Backplate: 51 x 51mm
- Finish: SNP

(1) sylvan

CENTRO COMPONENTS CHART



PRIVACY FOR BATHROOMS



(1) sylvan





Bathroom Privacy Turn

- Thumb turn and emergency release
- Diameter: 56.6mm
- Spindle: 6mm
- Concealed screw fixing
- Finish: SCP and SNP

I-TT6





Bathroom Privacy Turn

- Turn and emergency release
- Diameter: 51mm
- Spindle: 6mm
- Finish: SNP

I-TT5





Bathroom Privacy Turn

- Thumb turn and emergency release
- Backplate: 56.6 x 56.6mm
- Spindle: 6mm
- Concealed screw fixing
- Finish: SNP

I-TT7






Bathroom Privacy Turn

- Turn and emergency release
- Backplate: 51 x 51mm
- Spindle 6mm
- Finish: SNP

NEW

THUMB TURNS





Round Turn

- Spindle: 6mm star design
- Backplate: 51mm
- Finish: SNP





Square Turn

- Spindle: 6mm star design
- Backplate: 51mm
- Finish: SNP

PRIVACY KITS FOR BATHROOMS

HSI-BATHSET



Kit Includes:

I-TT4 Round turn/

backplate and emergency release; (56.6mm)

I-BATH 2 60mm latch, Spindle: 6mm, if 70mm latch required order HSI-BATHSET4 Finish SNP, SCP

HSI-BATHSET 2

Kit Includes: I-TT5

Round turn, square backplate and emergency release; (56.6mm)

I-BATH 2

60mm latch, Spindle: 6mm, if 70mm latch required order HSI-BATHSET5 Finish SNP

HSI-BATHSET 6



Kit Includes:

I-TT6 Round turn/ backplate and emergency release; (51mm)

I-BATH 2 60mm latch, Spindle: 6mm

HSI-BATHSET 7



Kit Includes:

I-TT7 Round turn, square backplate and emergency release;

I-BATH 2

60mm latch, Spindle: 6mm

DOUBLE TURN SETS



Double turn, round backplate

- Spindle: 8mm
- Backplate: 56.6mm
- Finish: SNP

I-TTD5



Double turn, square backplate

- Spindle: 8mm
- Backplate: 56.6mm
- Finish: SNP, Black via special order

SELECT SERIES

(1) sylvan

(1) sylvan

CLASSIC SERIES

NEWTON

Tubular Leverset

















■ PS E39PS
■ DT E39DT

BK E39BK



Tubular Leverset









■ ET E37ET





- Functions: Entrance, Bathroom, Passage, Dummy Trim
- Door thickness: 30-45mm
- Matching deadbolt available EDB6
- Backset: Adjustable 60 or 70mm
- Handing: Not required
- Dummy Trim can be back to back for use on French doors
- Low rotation latch. Solid construction
- Turn button to operate entrance and bathroom functions from the inside
- Finish: SCP







- Backset: Adjustable 60 or 70mm

• Functions: Entrance, Bathroom,

- Handing: Not required
- Dummy Trim can be back to back for use on French doors
- Low rotation latch
- Suitable for DIY and trade, removable handles for easy installation
- Concealed screw fixing on all functions
- Turn button to operate entrance and bathroom functions from the inside
- Finish: SCP

OAKLAND

Tubular Leverset



for handling

Handing required. Refer page 49







BK E46BK



■ PS E46PS
■ DT E46DT



- · Functions: Entrance, Bathroom, Passage, Dummy Trim
- Door thickness: 30-45mm
- Matching deadbolt available EDB5
- Backset: Adjustable 60 or 70mm Handing: Only required for Dummy Trim
- Dummy Trim can be back to back for use on French doors
- Low rotation latch. Solid construction
- Turn button to operate entrance and bathroom functions from the inside
- Finish: SNP

DENVER

Tubular Leverset

■ PS E37PS
■ DT E37DT





- Functions: Entrance, Bathroom, Passage, Dummy Trim
- Door thickness: 30-45mm
- Backset: Adjustable 60 or 70mm
- Handing: Not required
- Dummy Trim can be back to back for use on French doors
- Low rotation latch
- Suitable for DIY and trade, removable handles for easy installation
- Concealed screw fixing on all functions
- Turn button to operate entrance and bathroom functions from the inside
- Finish: SCP



✓ BK E60BK



sylvan.co.nz | 21

■ PS E60PS
■ DT E60DT



20 | sylvan.co.nz



RICHMOND

Tubular Leverset













- Functions: Entrance, Bathroom, Passage, Dummy Trim
- Door thickness: 30-45mm
- Backset: Adjustable 60 or 70mm Handing: Not required
- Dummy Trim can be back to back
- for use on French doors



• Low rotation latch

- Suitable for DIY and trade, removable handles for easy installation
- Concealed screw fixing on all functions
- Turn button to operate entrance and bathroom functions from the inside
- Finish: SCP





■ PS E50PS ■ DT E50DT













Cylindrical Leverset



BK E30BK



■ PS E30PS
■ DT E30DT

Handing required. Refer page 50 for handling



■ ET E30ET

- · Functions: Entrance, Bathroom, Passage, Dummy Trim
- Door thickness: 28-43mm
- Backset: 60 & 70mm latches supplied
- Handing: Refer to handing diagram below
- Chassis: Threaded on both sides for easy alignment and solid fixing
- Push button and panic release on Entrance
- Handing required for Entrance/Bathroom and Dummy Trim - refer page 50 for handing diagram
- Finishes: SCP or PB

FLUSH PULLS

PAGE 36-37







DEADBOLTS

Double or single cylinder



Single Cylinder Deadbolt

- Operation: Key from outside. Thumb turn inside
- Backset: Adjustable 60 or 70mm
- Door thickness: 35-50mm
- Keying: May be keyed in pair with Sylvan entrance sets
- Finishes: PB, SS













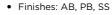






Double Cylinder Deadbolt

- Operation: By key from either side
- Backset: Adjustable 60 or 70mm
- Door thickness: 35-45mm
- Keying: May be keyed in pair with Sylvan entrance sets
- Comes complete with one-way fixing screws to prevent the lock from being removed from



EDB6











EDB5



Single Cylinder Deadbolt

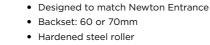
- Operation: Key from outside. Thumb turn inside
- Designed to match Oakland Entrance
- Backset: 60 or 70mm
- Hardened steel roller
- Door thickness: 35-50mm
- Concealed screw fixing
- Finish: SNP

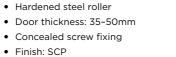












Single Cylinder Deadbolt

• Operation: Key from outside.

Thumb turn inside







(1) sylvan

QUEST

Cylindrical Knobset



- Functions: Entrance, Double Cylinder Entrance, Bathroom, Passage, Dummy Trim
- Door thickness: 29-45mm
- Backset: 60 & 70mm latches supplied
- Handing: Reversible





- Dummy Trim fixed from back of door
- Chassis: Threaded on both sides for easy alignment and solid fixing
- Push button and panic release on Entrance and Bathroom inner knob











BK E71BK

• Finishes: SS, PB or AB (Combination set not available in AB)

VITA

Cylindrical Knobset



- ET E91ET DC E91DC
- Functions: Entrance, Double Cylinder Entrance, Bathroom, Passage, Dummy Trim
- Door thickness: 29-45mm
- Backset: 60 & 70mm latches supplied
- Handing: Reversible





- Dummy Trim fixed from back of door
- Chassis: Threaded on both sides for easy alignment and solid fixing
- Push button and panic release on Entrance and Bathroom inner knob



BK E91BK

• Finishes: SS or PB

Knobset Functions

■ ET Entrance Lock

Latch bolt operated by key from outside, by knob inside. Inside handle always active. Deadlocking latch bolt.



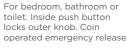


latch bolt.

Both knobs locked and

■ DC Entrance Lock





BK Bathroom Lock



■ PS Passage Latch

requiring locking. Knobs are always active.



DT Dummy Trim







GLOBE

Tubular Knobset









■ ET UE67ET

- Functions: Entrance, Bathroom, Passage, Dummy Trim
- Door thickness: 32-50mm
- Backset: 60 or 70mm latch



■ PS UE67PS
■ DT UE67DT

- Dummy Trim fixed from back of door
- Supplied in boxed packs only. Not available in blister pack



BK UE67BK

- Turn button to operate entrance and bathroom functions from the inside
- Finishes: SS



AMOS

Tubular Knobset



■ BK E61BK

- Functions: Bathroom, Passage, Dummy Trim
- Door thickness: 30-50mm
- Suitable as a replacement for door



■ PS E61PS

hardware with existing spindle holes from 10 to 30mm

- Backset: 60-70mm adjustable
- Dummy Trim can be back to back



✓ DT E61DT

for use on French doors

• Finish: SS







CERAMIC



METAL



LSCWC

Ceramic knob. Gold Plated base



LS76

Die-cast hammered Bronze knob and

Die-cast White knob and base



LSCW

White ceramic knob, Gold Plated base

LSCWW

White ceramic knob. White base

LSCWCP

White ceramic knob, Chrome Plated base



I-51R

Heavy duty Brass knob

Finish: SCP, PB Not suitable for UF54

Note: Latches supplied separately (see page 30).



WOOD



LS5RIM

Rimu knob, Gold Plated or Antique Brass base

LS5PINAB

Pine knob, Antique Brass base

LS5WHITEG

White knob, Gold Plated base



LS7

Rimu knob, Gold Plated or Antique Brass base



Rimu knob, Florentine Bronze base



LS9

White knob. Gold Plated or White base

Note: All knobs shown on this page have concealed screw fixing, are supplied with a 7.6mm spindle. Latch - MLS or ML7 sold separately.



(1) sylvan (1) sylvan **MORTICE LOCKS** LOCK ACCESSORIES

S721/46

S726/46 S726/51

MORTICE LOCKS





3 Lever Mortice Lock

- Backsets: 45mm & 58mm Brass deadbolt operated by key from either side
- Latch bolt by knob or lever from either side

ALIKE

- 96 Key differs
- Electrobrassed or NP forend & striker plate



Euro Profile Mortice Lock

- Backset: 45, 50, 60, 70mm
- 85mm key and turn separation
- 21.5mm single throw
- Reversible latch bolt
- · Key retraction of latch
- Strike box available on request
- SS forend



5 Lever Security Mortice Lock

- Backsets: 45 & 58mm
- Latch bolt reversible without opening case
- Deadbolt throws 16mm with one key turn
- 1000 Key differs
- Anti pick cartridge
- Brass or SS forend & striker plate



Euro Profile Mortice Lock

- Backsets: 45mm & 58mm
- Latchbolt reversible without opening case
- Deadbolt throws 16mm with one key turn
- Brass or SS forend & striker plate



Mortice Deadlock

- Backsets: 45 and 58mm
- Bolt throws 16mm with one key turn
- · Cylinders sold separately, refer page 30
- Brass or SS forend & striker plate



• Euro profile cylinder

Euro Profile

Mortice Sashlock

Latchbolt: Brass.

extra key turn

Steel latch

• Forend: SS

• Deadbolt: Brass head,

Euro Cylinder Roller

85mm spindle or cylinder

Bolt Mortice Lock

Backset: 40mm

separation

• Forend: SS

reversible without

opening the case

Special feature: Latchbolt

can be withdrawn by an

• Backsets: 30 or 35mm

- deadlock
- Bolt throw: 15mm with one key turn

Euro Profile Deadlock

- Backset: 30mm
- Latchbolt: SS forend



• Suits: S735 euro profile lock & S795 5 lever mortice lock

Rebated Forend Kit

• Finishes: Satin Brass, Nickel Matt

REBATED FOREND KITS

• Finishes: PB, CP



Rebated Forend Kit

- Suits: S757 euro cylinder Roller bolt lock
- Finish: SS

Rebated Forend Kit

- Suits: S726 and S785 euro cylinder mortice locks
- Finish: SS

MLR1



Mortice Latch or

- Suits: Houston, Denver, Newton, Oakland, Quest, Richmond, Seattle, Vita, MLS latches EDB1, EDB2, EDB5 & EDB6 deadbolts,
- Finishes: CP , SCP

5 Lever Security Mortice Deadlock

- Backsets: 45 & 58mm
- Bolt throw 16mm with one key turn
- 1000 key differs
- Antipick cartridge
- Brass or SS forend & striker plate



Euro Profile Security

Deadbolt Rebated Forend Kit



S791/2.5" S791/3"

LOCK ACCESSORIES





LATCHES & BOLTS,



Mortice Latch

- 70mm backset
- 7.6mm square follower
- Produced in high strength nylon
- Finishes: Brown, White



Mortice Latch

- 60 or 70mm backsets
- 7.6mm or 8mm square follower
- Finishes: AB (70mm only), PB, SNP



Privacy Bolt

- 60 or 70mm adjustable backsets
 - Produced in high strength nylon
 - Knob Finishes: GP. Pine. Rimu, SCP, White, SNP



Roller Bolt

- Externally adjustable roller ball
- Finishes: CP, PB, SCP



Tubular Latch

- Passage Latch
- Adjustible 60-70mm
- Finish: SS



Tubular Latch

- Entrance Latch
- Adjustible 60-70mm
- Finish: SS



Magnetic Latch

- 60mm backset
- Tools available
- Adjustable striker
- Smooth latch operation
- Privacy option available MLSMBK
- Tubular Privacy bolt available
- Finish: SS



High Rotation Tubular Extension Latch

- Suitable for use with Sylvan Globe knobsets
- 127mm backset



- 8mm square follower
- Finish: SS



Bathroom Bolt

- 60 or 70mm backsets
- 6mm square follower
- Use with Sylvan privacy turns on page 18
- Forend finish: BSS



Cylindrical Latch

- 60 or 70mm backsets
- Suits Sylvan cylindrical entrance, bathroom & passage
- Deadlocking latch available for entrance set
- Finishes: PB, SS



Heavy Duty Cylindrical Latch

- 70mm Backset
- Finish: Stainless Steel



Heavy Duty Cylindrical Latch

- 60mm Backset
 - Finish: Stainless Steel



Extension Latch

- 90 or 127mm backsets
- Suits Sylvan cylindrical entrance
- Finishes: 90mm CP 127mm PB,

STRIKER PLATES

STRIKE785



Stainless Steel Extended Strike Plate

- Overall: 50mm width
- Suitable for use with Sylvan S785 euro mortice lock
- Strike plates are handed
- Finish: SS

ECSTRIKE



Striker Plate

- Overall: 45mm
- Finishes: SS, PB

STRIKER52



Striker Plate

- Overall: 50mm
- Finish: SS

ECSTRIKET



Striker Plate

- Overall: 39mm
- Finish: SS

STRIKERT48



Striker Plate

- Overall: 48mm
- Finish: SS

STRIKERT46



Striker Plate

- Overall: 46mm
- Height 70mm
- Finish: SS



Striker Plate

- Overall: 60mm
- Height: 176mm
- For use with: 735 and 795 locks
- Finish: SS

SPINDLES



Spindles

• All spindles are 7.6 x 7.6mm

• SPL,SPW Plastic material

- SPLS135, SPLSM steel material

INSTALLATION TOOLS



Forester Bit

• 24mm forstner bit for use with the

Sylvan magnetic catch. MC1

Strike plate adjusting screw driver

Magnetic Latch **Centering Tool**

NEW

FRENCH DOOR KIT

S785FDKIT

Mortice Lock Kit for French Doors

- Kit includes
- S785 Euro cylinder mortice 45mm lock • S726R Rebate kit
- Euro Cylinder and turn 5 pin 68mm



30 | sylvan.co.nz



DS16

DOOR STOPS

EURO CYLINDERS



S725DBL

Euro Profile Single Cylinder & Thumb Turn

Euro Profile Cylinder Bathroom Turn & Emergency

- Available in 5 or 6 pin cylinders
- 5 pin, 60mm or 68mm overall length
- 6 pin, 70mm overall length
- Finishes: SNP, PB, CP

S725BKTT

Release

• 70mm overall length

• Finishes: SNP

S725TT/40 S725TT/45





- 5 pin, 60mm or 68mm overall length
- 6 pin, 70mm overall length
- Finishes: SNP

\$725/40 \$725/45





Euro Profile Double Cylinder

• Available in 5 or 6 pin cylinders

Euro Profile Half Cylinder

• Finishes: SNP

• 6 pin, 40mm or 45mm overall length

ALIKE C4



DS19



98mm length including catch

• External wall mounted

Finish: SCP







• Packer (for use with DS17)

• 25.4mm high

DS17

• 91.6mm high including catch

External floor mounted

Finish: SCP

DS20

- Floor mounted
- Finish: SCP

DS6

DS18



• 64mm length including catch

External small wall mounted

Finish: SCP

- 26.3mm high
- Floor mounted
- Finishes: CP, SCP

DS25













Euro Profile Half Cylinder & Turn

- 40mm or 45mm overall length
- Finishes: SNP



• 38mm high

Floor mounted

• Finish: SNP

- 40mm high
- Floor mounted
- Finish: SNP
- 70mm high
- Floor mounted
- Finish: SA
- DS9 46mm high
- DS9A 70mm high
- Floor mounted
- Finish: SA

(1) sylvan (1) sylvan **DOOR STOPS DOOR STOPS**

DOOR STOPS



- 76mm high
- Floor mounted
- Suitable for external use
- Finish: 304 Grade SS



- 76.6mm length
- Wall mounted
- Socket hold-back
- Finishes: CP, PB, SCP

- 92.5mm length including magnet
- Wall mounted
- Magnetic hold-back
- Finishes: CP, PB, SCP



- 75.5mm length
- Wall or Floor mounted
- Magnetic hold-back
- Finishes: CP, PB, SCP



- 75mm length
- Wall or Floor mounted
- Magnetic hold-back
- Finishes: SS



- 75mm length
- Wall or Floor mounted
- Square door stop (includes both rubber stopper options)
- Finish: 304 Grade SS



- 75mm length
- Wall mounted 3 screw fixing
- Finishes: CP, PB, SCP



- 73.3mm length
- Wall mounted
- Threaded fixing stud
- Finishes: CP, SCP

DOOR STOPS



• 108mm length

DS14

- Wall mounted
 - Finish: SNP

• 75mm length

Wall mounted

• Finish: 304 Grade SS



• 85mm length

DS23

Wall mounted

DS29

• 110mm length

Wall mounted

• Finish: SS

Finish: SCP



- 84mm length
- Wall mounted
- Finish: SNP, Black



- 85mm high
- Wall mounted
- Finish: SS



- 76mm length
- Suitable for external use



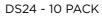
- Wall mounted
- Finish: 304 Grade SS
- 77mm length
- Wall mounted
- Finish: SNP

RETAIL TRADE PACKS



- DS15 10 PACK
- 75mm length
- Wall or Floor mounted
- Square door stop (includes both rubber stopper options)
- Finish: 304 Grade SS





- 77mm length
- Wall mounted
- Finish: SNP



• 84mm length

DS2710

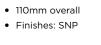
- Wall mounted
- Finish: SNP

(1) sylvan (1) sylvan **FLUSH PULLS CAVITY SLIDERS**



SC11.100





SFP11



• 101mm between centres

• Finishes: CP, PB, SNP

• 101mm overall • Finish: SNP



• 49.3mm or 41.2mm overall

• Finish: SNP

- 108mm between centres • Finish: BSS
 - SFP



SFP12

• 29mm overall

• Finish: SNP

Sliding door finger pull

- 100mm between centres
- Finishes: AB, CP, PB, SNP



SFP4



- 146mm between centres
- Finish: SNP

SFP5.L SFP5.S



- 46mm or 32mm overall
- Finish: SNP

CAVITY SLIDERS





For Cavity Doors Passage Set

• Finishes: CP, PB, SS

C1

For Cavity Doors Bathroom Set

• Finishes: CP, PB, SS



Cavity Slider Set

- 54mm hole required
- Passage and Privacy options available
- Flush design for total door retraction
- Suits door thickness 32mm to 42mm
- Finish: 304 grade stainless steel





Cavity Slider Set

- 54mm hole required
- Passage and Privacy options available
- Flush design for total door retraction
- Suits door thickness 32mm to 42mm
- Finish: 304 grade stainless steel



- Kit includes 2x SFP14 Flush Pulls 160mm or 224mm overall
- SFP12 finger pull
- Finish: SNP

SFP14 SSNP SFP14 MSNP



- 160mm and 224mm overall
- Finish: SNP, Black


36 | sylvan.co.nz

(1) sylvan (1) sylvan COMPONENTS COMPONENTS

COMPONENTS







Adapter plate to cover 54mm hole

- For use with Sylvan Centro
- Round: 65mm diameter, 2 holes at 42mm B/C
- Square: 65mm square

FLUSH BOLT

- Sold in pairs
- Not suitable for use with Centro Privacy option
- Finish: SS









S702



UF5 installed on Centro Andora lever handle

NIGHT LATCH

UF54



Bolt.SS

- 304 Grade Stainless Steel
- Bolt throw 15mm
- Width 25mm
- Length 150mm
- Finishes: SS, PB

Night Latch

- Yale keyway 3 keys
- Backset: 40 and 60mm
- Complete with rim cylinder
- Reversible latch bolt for use on inward or outward opening doors
- Deadlocking handle by turning key outside
- Finish: Grey

MAGNETIC CATCH

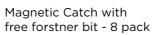


Adjustable strength 23mm magnetic catch

- Can be used anywhere a roller catch would normally be fitted
- No latch noise when opening door
- Completely concealed when door closed
- Easy fit stainless steel housing cup makes installation quick and tidy
- Power adjustment packers supplied
- Note: 24mm Forstner bit available if required MCFB24

MC5





- Can be used anywhere a roller catch would normally be fitted
- No latch noise when opening door
- Completely concealed when door closed



Extra heavy duty concealed magnetic catch

- Suitable for use on doors that require secure closing without latching
- Includes stainless steel power adjustment
- Easy fit housing cups
- Self adhesive stainless steel cover plates
- Drill in rubber buffers
- Note: additional packers are available MC3Pack



Mini 12mm concealed magnetic catch

- Ideal for use on cabinets
- Easy fit housing cups
- Self adhesive stainless steel cover plates
- Drill in rubber buffers
- Suitable for use on door thicknesses of 16mm to 30mm

DOOR GUARD



SIGNS

- 100 x 100mm
- Brushed Stainless Steel
- Supplied with self-adhesive tape to secure























BANISTER BRACKETS





BANISTER BRACKETS









Wall Mounted Banister Bracket

- Designed: In New Zealand for New Zealand homes
- Construction: 316 Grade Stainless Steel
- Finish: SS

BB6



- - construction,
 - Finish: SCP

BB2

Upright Banister Bracket

- Designed: In New Zealand for New Zealand
- Construction: 316 Grade Stainless Steel
- Finish: SS

BB1



Wall Mounted Banister Bracket

- Designed: In New Zealand for New Zealand
- Construction: Sturdy zinc die-cast independently load tested by SGS materials testing
- Compliance: With NZ building code, access routed D1/AS1



Upright Banister Bracket

- Designed: In New Zealand for New Zealand
- Construction: Sturdy zinc die-cast construction, independently load tested by SGS materials
- Compliance: With NZ building code, access routed D1/AS1
- Finish: SCP



Wall Mounted Banister Bracket

- Designed: In New Zealand for New Zealand
- Construction: Sturdy zinc die-cast construction, independently load tested by SGS materials testing
- Compliance: With NZ building code, access routed D1/AS1
- Finish: CP, SCP, Black, SNP



Upright Banister Bracket

- Designed: In New Zealand for New Zealand
- Construction: Sturdy zinc die-cast construction, independently load tested by SGS materials
- Compliance: With NZ building code, access routed D1/AS1
- Finish: CP, SCP, SNP

LEVER HANDLES

For Aluminium Doors




- All lever handle shapes available with Euro key 85mm spindle separation, unpunched passage function and patio function
- Standard backplate size 202mm long suits ISEO 741 lock
- 240mm backplate suits ISEO 781 and 723 Performa 3 point lock
- Reversible handing
- Ball assisted cassettes included for smooth and positive lever action
- Stainless steel through bolt fixing screws
- Concealed screw fixing on outside of door
- Grub screw locked split spindle for added strength
- Designed in New Zealand for New Zealand and Australian building requirements
- Finishes: SNP, Black, White, Grey
- Other powder coat colours are available on request







PANIC EXIT DEVICES





SMART CYLINDERS



Libra Smart Oval Cylinder

Made in Italy

82K39OVAL

- Stand alone electronic oval cylinder
 Fits Oval profile cylinder locks
- No wiring required
- 3 year manufacturer's warranty
- Battery life 2 yearsPassage function friendly
- Able to communicate with smart phone, RFID cards and electronic key tags
- Range of communication between phone and cylinder: 10 metres
- Suitable for exterior doors IP66 rated
- Stores up to 300 users
- Able to communicate with most iPhone and Samsung smart phones
- Free app available (ISEO ARGO)

Libra Smart Euro Cylinder

- Made in Italy
- Stand alone electronic euro cylinder
- Fits European profile cylinder locks
- No wiring required
- 3 year manufacturer's warranty
- Battery life 2 years
- Passage function friendly Able to communicate with smart phone, RFID cards, electronic key tags
- Range of communication between phone and cylinder 10 metres
- Suitable for exterior doors IP66 rated
- Stores up to 300 users
- Cylinder body lengths available are 70, 80 and 90mm
- Able to communicate with most iPhone and Samsung smart phones
- Free app available (ISEO ARGO)
- Available with black reader and Satin Nickel turn





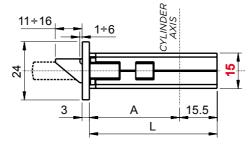
3 POINT LOCKING



Performa Lock - Wooden Doors 723 Performa Lock - Aluminium Doors 7235

- Face plate length 2300mm but can be cut to length
- Minimum length 1700mm
- Three strike plates included with the lock
- Tested to over 200,000 opening/closing cycles under load
- 85mm cylinder spacing
- Deadbolts operated by cylinder
- Easy locking gearing within main lock provide easy operation
- Low friction chamfered deadbolts help maintain weather seal compression for better thermal insulation and energy v saving
- Can be operated by double turn kit rather than lever furniture
- Flat faceplate versions suitable for timber doors (30, 40, 50 and 60mm backset)
- U channel faceplate versions suitable for aluminium doors (30, 40, 50 and 60mm backset)

Performa Lock for Wooden Doors

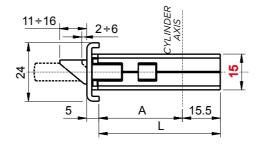


Images show "U" faceplace

Lock flat faceplate 24 X 3

Backset	Α	L
30	27	42,5
40	37	52,5
50	47	62,5
60	57	73

Performa lock for Aluminium doors



Lock "U" faceplate 24 X 5

Backset	Α	L
30	24	39,5
40	34	49,5
60	54	70

SECURITY HARDWARE



Iseo Open Case Mortice Lock Suitable for Aluminium Frames

- Reversible latch
- Available in 20, 25, 30, 35mm backsets
- 85mm cylinder spacing
- · Operated with optional euro profile cylinder
- Front plate 238 x 22 x 3mm
- Deadbolt has a 15mm throw
- Stainless Steel faceplate
- Includes strike plate



Iseo Swing Bolt Mortice Lock for **Aluminium Doors**

- Rotating/drop deadbolt with a 24mm throw
- Available in 25, 30, 35mm backsets
- Reversible and adjustable latch bolt 10 to 15mm
- 85mm euro cylinder spacing
- Front plate 290 x 24 x 3mm Stainless Steel faceplate
- Strike plate sold separately, item code 781Strike



Iseo Parrot Beak Mortice Lock for Sliding Doors

- Available in 30, 35mm backsets • Hook deadbolt has 8mm
- clearance with a 18mm throw
- Front plate 290 x 24 x 3mm • Stainless Steel faceplate
- Strike plate sold separately, item code 7814Strike



Iseo Parrot Beak Mortice Lock for Sliding Doors

- Available in 35mm backset
- Hook deadbolt has 14mm clearance with a 24mm throw
- Front plate 290 x 24 x 3mm
- Stainless Steel faceplate
- Strike plate sold separately, item code 7814Strike



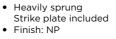
Mortice Lock

- Available in 30mm backset
- Reversible latch
- 85mm cylinder spacing • Front plate 238 x 22 x 3mm
- Stainless Steel faceplate
- For use on doors
- requiring passage mode
- Can be used for patio function and for use on doors requiring auto latching ie, pool areas
- Strike plate sold separately, item code 781Strike



Roller Catch

- Adjustable protrusion of roller catch
- Finish: NP





Iseo closed case mortice lock suitable for aluminium

- and wooden frames • Reversible latch
- Available in 40 mm backset
- 85mm cylinder spacing
- Operated with optional euro
- profile cylinder • Front plate 238 x 22 x 2.7 mm • Double throw deadbolt -20mm
- Includes striker plate · Stainless steel finish



Iseo Euro cylinder rotating deadbolt lock

• Single through swing bolt

- Bolt throw 26mm
- 40mm backset
- 92mm handle cylinder separation
- Reversible latch bolt with key retraction of the latch
- Forend size 326 x 22mm

sylvan.co.nz | 45 44 | sylvan.co.nz





SECURITY HARDWARE



Armoured Lock

- Cylinders not included
- Latch reversible
- 30mm bolt throw
- Optional deadbolts available to make three point locking

STRIKER PLATES



Striker plate for the 723 Performa divator

- Height:132mm
- Width:24mm
- Finish: SS
- Iseo ref: 38220



Striker Plate for Perfoma lock

- Height: 180mm
- Width: 24mm
- Finish: SS
- Iseo ref: 38230



Strike plate for Performa roller kit

- Height: 179mm
- Width: 20mm
- Finish: SCP
- Iseo ref 33092

MADE IN EUROPE

7814STRIKE

Striker Plate for 7814 Parrot Beak lock

- Height: 132mm
- Width: 22mm
- Finish: SS
- Iseo ref: 38021



Striker plate for 781 Swing bolt

- Height: 180mm
- Width: 24mm
- Finish: SS
- Iseo ref: 38030



Strike plate for 741 lock, -this item is included with the lock

- Reversible
- Finish: SS

GATE LOCK & MID RAIL LOCK







Iseo Stainless Steel Electric Gate Lock

- Suitable for exterior gates
- Backset 60mm
- Lock body produced in 304 grade Stainless Steel
- Optional Stainless Steel mounting plate also available
- Left and right options available not reversible
- Self locking latch bolt
- Inside red button can be deactivated by inside cylinder for use on an open gate
- Replacement solenoids available
- 12 volt AC, 15 wattsv

704

- 80mm backset to oval cylinder
- Suitable for aluminium doors with mid rail
- Operated by oval cylinder

Mid Rail Lock 704

- Deadbolt with 9mm throw with built-in latchbolt
- Alternative to knobset being fitted at 127mm

MID RAIL LOCK AND HANDLE SET

704HANDLE



46 | sylvan.co.nz | 47





CYLINDERS & ESCUTCHEONS





F5 5 pin Euro Cylinder and Turn

- 70.6mm cylinder length
- F5 key blanks available
- Finish: NP



F5 Euro Double Cylinder

- 70.6mm cylinder length
- Key alike available
- F5 key blanks available
- Finish: NP



Mini 5 pin Oval Cylinder and turn

- 54.6mm cylinder length
- Suits ISEO 704 mid rail lock
- Key blanks available
- Finish: NP, PB



ISEO Escutcheon

- Euro escutcheon
- Finish: Anodised Aluminium



F6 6 pin Euro Cylinder and Turn

- 70.7mm cylinder length
- F6 key blanks available
- Finish: NP



F6 Euro Double Cylinder

- 70.7mm cylinder length
- Key alike available
- F6 key blanks available
- Finish: NP



Mini 5 Pin Oval Double Cylinder

- 54.6mm cylinder length
- Suits ISEO 704 mid rail lock
- Finish: NP, PB



ISEO Escutcheon

- Euro escutcheon
- Finish: SS

HYDRAULIC DOOR CLOSERS







37410 Hydraulic Door Closer IS110, standard arm

- Hydraulic door closer, can be fitted to all types of doors, up to 100kg in weight and 1100mm in width
- Adjustment: closing speed, latching action or silent closing, back check
- RV force: EN 2-4
- Finish: Silver, Black

37515 Hydraulic Door Closer, slide track

- Hydraulic door closer, can be fitted to all types of doors, up to 100kg in weight and 1100mm in width
- Adjustment: closing speed, latching action or silent closing, back check
- RV force EN 2-4

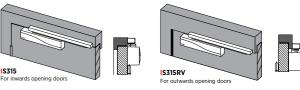
IS315

IS115

• Finish: Silver, Black



7.05



37610 ydraulic Door Closer IS310, standard arm

- Hydraulic door closer, can be fitted to all types of doors, up to 160kg in weight and 1400mm in width
- Adjustment: closing speed, latching action or silent closing, back check, delayed closing action
- Force: EN 3-6
- Finish: Silver, Black

37715 - Hydraulic Door Closer, slide track

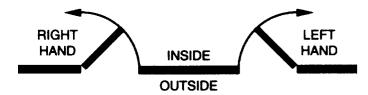
- Hydraulic door closer can be fitted to all types of doors, up to 120kg in weight and 1250mm in width
- Adjustment: closing speed, latching action or silent closing, back check, delayed closing action
- Force EN 3-5
- Finish: Silver, Black

48 | sylvan.co.nz | 49

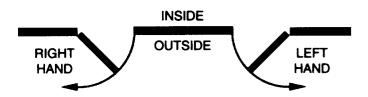
DOOR HANDING

NOTES

Door opening in



Door opening out



LEVERSET FUNCTIONS

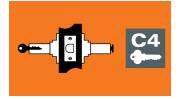
ENTRANCE LOCK

Latch bolt operated by key from outside, by lever inside. Inside handle always active. Deadlocking latch bolt.



DT DUMMY TRIM

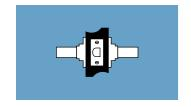
For bedroom, bathroom or toilet. Inside push button locks outer lever. Coin operated emergency release.







For interior doors not requiring locking. Levers are always active.





cupboard doors. Use with roller bolt,

Fixed lever for wardrobe and

magnetic catch or similar.

INDEX

(1) sylvan

	38
Banister Brackets	40
Cavity Sliders Centro Lever Handles	37
Andora	8 - 14
Asti	10 - 11
Como	12 - 13
Monza	10 - 11
	12 - 13
Murano	12 - 13
Savona	10 - 11
Trento	14
Deadbolts	24
Door Guard	39
Door Knocker	4
Door Stops	33 - 35
Double Turns	19
Entrance Kits	6-8
Entrance Set	9
Escutcheons	16
Euro Cylinders	32
Flush Bolt	36
French Door Kit	29
Installation Tools	29
Knobsets	
Amos	26
Globe	26
Quest	25
Vita	25
Knobs	25
Ceramic, Wooden, Metal	27
Latches, Bolts	28
	20
Lever Handles for Aluminium Doors	
Lever Handles for Aluminium Doors Leo	41
Lever Handles for Aluminium Doors Leo Orion	41 41
Lever Handles for Aluminium Doors Leo Orion Virgo	41
Lever Handles for Aluminium Doors Leo Orion Virgo Lever Handle Sets	41 41 41
Lever Handles for Aluminium Doors Leo Orion Virgo Lever Handle Sets Denver	41 41 41 21
Lever Handles for Aluminium Doors Leo Orion Virgo Lever Handle Sets Denver Houston	41 41 41
Lever Handles for Aluminium Doors Leo Orion Virgo Lever Handle Sets Denver Houston Newton	41 41 41 21 21 20
Lever Handles for Aluminium Doors Leo Orion Virgo Lever Handle Sets Denver Houston Newton Oakland	41 41 41 21 21
Lever Handles for Aluminium Doors Leo Orion Virgo Lever Handle Sets Denver Houston Newton Oakland Richmond	41 41 41 21 21 20
Lever Handles for Aluminium Doors Leo Orion Virgo Lever Handle Sets Denver Houston Newton Oakland Richmond Seattle	41 41 41 21 21 20 20
Lever Handles for Aluminium Doors Leo Orion Virgo Lever Handle Sets Denver Houston Newton Oakland Richmond Seattle Magnetic Catch	41 41 41 21 21 20 20 20
Lever Handles for Aluminium Doors Leo Orion Virgo Lever Handle Sets Denver Houston Newton Oakland Richmond Seattle Magnetic Catch Mortice Locks Sylvan	41 41 41 21 21 20 20 20 22 22
Lever Handles for Aluminium Doors Leo Orion Virgo Lever Handle Sets Denver Houston Newton Oakland Richmond Seattle Magnetic Catch Mortice Locks Sylvan Night Latch	41 41 41 21 21 20 20 22 22 38
Lever Handles for Aluminium Doors Leo Orion Virgo Lever Handle Sets Denver Houston Newton Oakland Richmond Seattle Magnetic Catch Mortice Locks Sylvan Night Latch Privacy Bolts	41 41 41 21 21 20 20 22 22 38 28-29
Lever Handles for Aluminium Doors Leo Orion Virgo Lever Handle Sets Denver Houston Newton Oakland Richmond Seattle Magnetic Catch Mortice Locks Sylvan Night Latch	41 41 41 21 20 20 20 22 22 38 28-29 38
Lever Handles for Aluminium Doors Leo Orion Virgo Lever Handle Sets Denver Houston Newton Oakland Richmond Seattle Magnetic Catch Mortice Locks Sylvan Night Latch Privacy Bolts	41 41 41 21 20 20 20 22 22 38 28-29 38 28
Lever Handles for Aluminium Doors Leo Orion Virgo Lever Handle Sets Denver Houston Newton Oakland Richmond Seattle Magnetic Catch Mortice Locks Sylvan Night Latch Privacy Bolts Privacy Turns	41 41 41 21 20 20 20 22 22 38 28-29 38 28 18 - 19 4 - 6
Lever Handles for Aluminium Doors Leo Orion Virgo Lever Handle Sets Denver Houston Newton Oakland Richmond Seattle Magnetic Catch Mortice Locks Sylvan Night Latch Privacy Bolts Privacy Turns Pull Handles	41 41 41 21 20 20 22 22 22 38 28-29 38 28 18 - 19 4 - 6 29
Lever Handles for Aluminium Doors Leo Orion Virgo Lever Handle Sets Denver Houston Newton Oakland Richmond Seattle Magnetic Catch Mortice Locks Sylvan Night Latch Privacy Bolts Privacy Turns Pull Handles Rebate Kits	41 41 41 21 20 20 20 22 22 38 28-29 38 28 18 - 19 4 - 6 29 39
Lever Handles for Aluminium Doors Leo Orion Virgo Lever Handle Sets Denver Houston Newton Oakland Richmond Seattle Magnetic Catch Mortice Locks Sylvan Night Latch Privacy Bolts Privacy Turns Pull Handles Rebate Kits Signs	41 41 41 21 20 20 22 22 22 38 28-29 38 28 18 - 19 4 - 6 29 39
Lever Handles for Aluminium Doors Leo Orion Virgo Lever Handle Sets Denver Houston Newton Oakland Richmond Seattle Magnetic Catch Mortice Locks Sylvan Night Latch Privacy Bolts Privacy Turns Pull Handles Rebate Kits Signs Spindles Striker Plates	41 41 41 21 20 20 22 22 38 28-29 38 28-29 38 28-29 39 29
Lever Handles for Aluminium Doors Leo Orion Virgo Lever Handle Sets Denver Houston Newton Oakland Richmond Seattle Magnetic Catch Mortice Locks Sylvan Night Latch Privacy Bolts Privacy Turns Pull Handles Rebate Kits Signs Spindles	41 41 41 21 20 20 22 22 38 28-29 38 28-29 38 28-29 39 4-6 29 39 29 48
Lever Handles for Aluminium Doors Leo Orion Virgo Lever Handle Sets Denver Houston Newton Oakland Richmond Seattle Magnetic Catch Mortice Locks Sylvan Night Latch Privacy Bolts Privacy Turns Pull Handles Rebate Kits Signs Spindles Striker Plates ISEO Cylinders ISEO Door Closers	41 41 41 21 20 20 22 22 38 28-29 38 28-29 38 28-29 39 29 29 48 49
Lever Handles for Aluminium Doors Leo Orion Virgo Lever Handle Sets Denver Houston Newton Oakland Richmond Seattle Magnetic Catch Mortice Locks Sylvan Night Latch Privacy Bolts Privacy Turns Pull Handles Rebate Kits Signs Spindles Striker Plates ISEO Cylinders ISEO Gate Lock	41 41 41 21 20 20 22 22 38 28-29 38 28-29 38 28-29 39 4-6 29 29 48 49 47
Lever Handles for Aluminium Doors Leo Orion Virgo Lever Handle Sets Denver Houston Newton Oakland Richmond Seattle Magnetic Catch Mortice Locks Sylvan Night Latch Privacy Bolts Privacy Turns Pull Handles Rebate Kits Signs Spindles Striker Plates ISEO Cylinders ISEO Gate Lock ISEO Libra Smart	41 41 41 21 20 20 22 22 38 28-29 38 28-29 38 28-29 39 4-6 29 29 48 49 47 43
Lever Handles for Aluminium Doors Leo Orion Virgo Lever Handle Sets Denver Houston Newton Oakland Richmond Seattle Magnetic Catch Mortice Locks Sylvan Night Latch Privacy Bolts Privacy Turns Pull Handles Rebate Kits Signs Spindles Striker Plates ISEO Cylinders ISEO Gate Lock ISEO Libra Smart ISEO Mid Rail Lock	41 41 41 21 20 20 22 22 38 28-29 38 28-29 38 28-29 4 - 6 29 29 48 49 47 43 47
Lever Handles for Aluminium Doors Leo Orion Virgo Lever Handle Sets Denver Houston Newton Oakland Richmond Seattle Magnetic Catch Mortice Locks Sylvan Night Latch Privacy Bolts Privacy Turns Pull Handles Rebate Kits Signs Spindles Striker Plates ISEO Cylinders ISEO Gate Lock ISEO Libra Smart	41 41 41 21 20 20 22 22 38 28-29 38 28-29 38 28-29 39 4-6 29 29 48 49 47 43



Keyed Alike

This product is available with a keyed alike option



C4 Keyway

This keys supplied with this product are C4



Combination Set Option

This product can be purchased in a pack with an Entrance Set and double cylinder deadbolt keyed alike



Builders Pack

This product can be purchased in cardboard box packs enabling access for trade application



Builders Pack Only

This product can only be purchased in cardboard box packs (not available in blister pack)



Buy NZ Made

This product has been produced in New Zealand



Fire Rated

This product has a fire rating as standard to specific doors, please refer to door manufacturer for more information.





42_{mm} B/C 20_{mm} DIA

Spindle Diameter

This product is able to be used in existing spindle holes from 10 to 30mm in diameter



Spindle Diameter

This product is able to be used in 54mm diameter hole.

This product is able to be used in 20mm diameter hole.

Spindle

Diameter









Warranty

• Subject to conditions and exclusions. See www.sylvan.co.nz for full warranty details.

Special Finishes

• *2 Year Finish Warranty applies to Black products for normal use, excludes scratching or damage from cleaning products.

AB Antique Brass ВО Black Oxide В Black BSS Brushed Stainless Steel CP Chrome Plate

Graphite

Gold Plate

G


GP

РΒ Polished Brass PSS Polished Stainless Steel

SA Satin Aluminium SCP Satin Chrome Plate SNP Satin Nickel Plate

SS Satin Stainless Steel











Head Office:

Box 100183, North Shore City, Auckland 0745, New Zealand

Physical Address:

127 Diana Drive, Glenfield, Auckland 0627, New Zealand Ph: +64 9 444 5359 FreeFax: 0800 479 5826 Email: sales@gdrutter.co.nz FreePhone: 0800 279 582 Australia: 1300 764 015

www.sylvan.co.nz